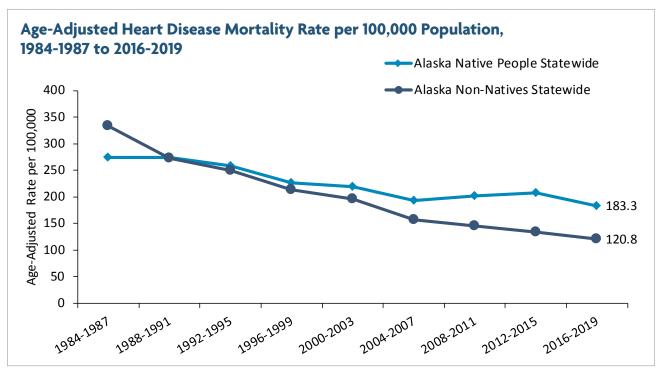
# Heart Disease Mortality





Data Source: Alaska Division of Public Health, Alaska Health Analytics and Vital Records Section Table C-29

### Definition

Heart disease mortality is the rate of death due to diseases of the heart per 100,000 population. Heart disease deaths include ICD–10 codes 100– 109, 111, 113, and 120–151.

### **Related Objectives**

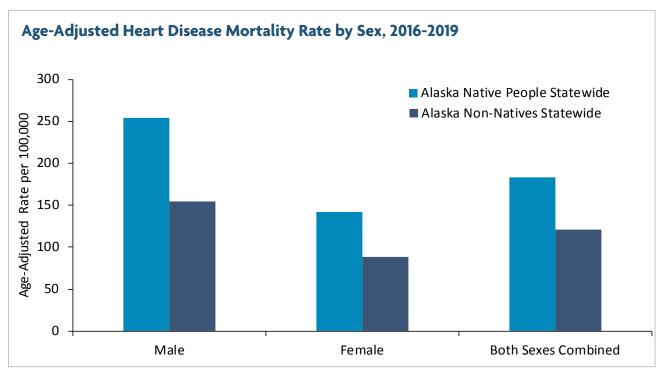
Reduce coronary heart disease deaths to 71.1 per 100,000 population. - *HEALTHY PEOPLE 2030, OBJECTIVE HDS-02* 

### Summary

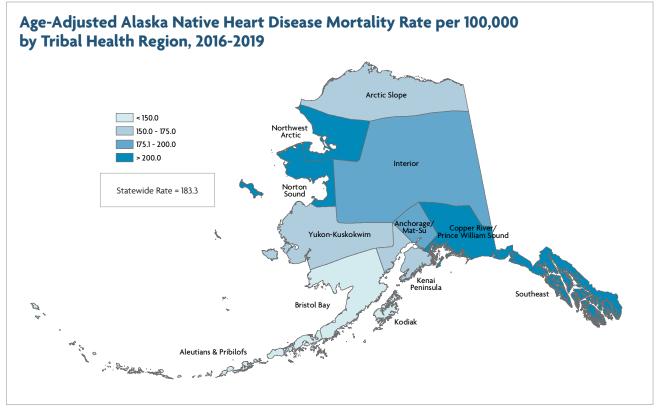
- » During 2016–2019, heart disease was the second leading cause of death among Alaska Native people, with a mortality rate of 183.3 per 100,000. This was significantly higher than among Alaska non-Natives (120.8 per 100,000).
- » Between the 1984–1987 and 2016–2019 time periods, heart disease mortality rates among Alaska Native people decreased but are still significantly higher compared with Alaska non-Natives.
- » The heart disease mortality rate among Alaska Native males is higher than the heart disease mortality rate among Alaska Native females.
- » Heart disease mortality rates varied by Tribal health region, ranging from 120.4 to 239.9 deaths per 100,000.

## Heart Disease Mortality





Data Source: Alaska Division of Public Health, Alaska Health Analytics and Vital Records Section Table C-30  $\,$ 



### Data Source: Alaska Division of Public Health, Alaska Health Analytics and Vital Records Section Table C-31

## Heart Disease Mortality



## Table C-29: Age-Adjusted Heart Disease Mortality Rate per 100,000 Population, 1984-1987 to 2016-2019

	Alaska Native People Statewide		Alaska Non-Natives Statewide	
	Deaths	Rate	Deaths	Rate
1984-1987	345	274.4	1,532	333.8
1988-1991	374	273.8	1,532	272.2
1992-1995	382	258.7	1,774	249.3
1996-1999	381	226.7	1,867	213.9
2000-2003	435	218.7	2,140	196.5
2004-2007	429	193.7	2,064	156.9
2008-2011	556	201.5	2,277	146.0
2012-2015	618	208.2	2,391	133.3
2016-2019	750	183.3	2,531	120.8

#### Table C-30: Age-Adjusted Heart Disease Mortality Rate by Sex, 2016-2019

	Alaska Native People Statewide		Alaska Non-Natives Statewide	
	Deaths	Rate	Deaths	Rate
Male	451	254.3	1,617	154.3
Female	299	141.7	914	88.3
Both Genders Combined	750	183.3	2,531	120.8

## Table C-31: Age-Adjusted Alaska Native Heart Disease Mortality Rate per 100,000 by Tribal Health Region, 2016-2019

	Alaska Native People		
	Deaths	Rate	
Copper River/Prince William Sound	12*	239.9	
Northwest Arctic	46	235.0	
Norton Sound	55	211.8	
Southeast	108	207.4	
Interior	84	188.8	
Anchorage/Mat-Su	233	178.0	
Kenai Peninsula	34	174.8	
Yukon-Kuskokwim	104	164.2	
Arctic Slope	25	160.3	
Aleutians & Pribilofs	6*	145.3	
Bristol Bay	30	141.9	
Kodiak Area	8*	120.4	
Statewide	750	183.3	

Note: Rates based on fewer than 20 cases are not statistically reliable and should be used with caution.

Data Source: Alaska Division of Public Health, Alaska Health Analytics and Vital Records Section